

Appendix 1.1 Photographic documentation of the experimental plots: Native Meadow Trial 1A through its first year (2017)




Appendix 1.2 Photographic documentation of the experimental plots: Native Meadow Trial 1A through its second year (2018)



Appendix 1.3 Photographic documentation of the experimental plots: Native Meadow Trial 1A through its third year (2019)



Appendix 2.1 Photographic documentation of the experimental plots: Native Meadow Trial 1B through its first year (2017)



Appendix 2.2 Photographic documentation of the experimental plots: Native Meadow Trial 1B through its second year (2018)




Appendix 2.3 Photographic documentation of the experimental plots: Native Meadow Trial 1B through its third year (2019)




03-Feb-2020

Appendix 3.1 Photographic documentation of the experimental plots: Native Meadow Trial 1C through its first year (2017)




Appendix 3.2 Photographic documentation of the experimental plots: Native Meadow Trial 1C through its second year (2018)




Appendix 3.3 Photographic documentation of the experimental plots: Native Meadow Trial 1C through its third year (2019)



Appendix 4.1 Photographic documentation of the experimental plots: Native Meadow Trial 2A through its first year (2017)




Appendix 4.2 Photographic documentation of the experimental plots: Native Meadow Trial 2A through its second year (2018)




Appendix 4.3 Photographic documentation of the experimental plots: Native Meadow Trial 2A through its third year (2019)




Appendix 5.1 Photographic documentation of the experimental plots: Native Meadow Trial 2B through its first year (2017)




Appendix 5.2 Photographic documentation of the experimental plots: Native Meadow Trial 2B through its second year (2018)




Appendix 5.3 Photographic documentation of the experimental plots: Native Meadow Trial 2B through its third year (2019)



Appendix 6.1 Photographic documentation of the experimental plots: Native Meadow Trial 2C through its first year (2017)



Appendix 6.2 Photographic documentation of the experimental plots: Native Meadow Trial 2C through its second year (2018)




Appendix 6.3 Photographic documentation of the experimental plots: Native Meadow Trial 2C through its third year (2019)




Appendix 7.1 Photographic documentation of the experimental plots: Native Meadow Trial 3A through its first year (2017)




Appendix 7.2 Photographic documentation of the experimental plots: Native Meadow Trial 3A through its second year (2018)




Appendix 7.3 Photographic documentation of the experimental plots: Native Meadow Trial 3A through its third year (2019)




Appendix 8.1 Photographic documentation of the experimental plots: Native Meadow Trial 3B through its first year (2017)



Appendix 8.2 Photographic documentation of the experimental plots: Native Meadow Trial 3B through its second year (2018)




Appendix 8.3 Photographic documentation of the experimental plots: Native Meadow Trial 3B through its third year (2019)



Appendix 9.1 Photographic documentation of the experimental plots: Native Meadow Trial 3C through its first year (2017)




Appendix 9.2 Photographic documentation of the experimental plots: Native Meadow Trial 3C through its second year (2018)




Appendix 9.3 Photographic documentation of the experimental plots: Native Meadow Trial 3C through its third year (2019)




Appendix 10.1 Photographic comparison of the three experimental plots seeded with Seed Mix A (1st year/2017)




Appendix 10.2 Photographic comparison of the three experimental plots seeded with Seed Mix A (2nd year/2018)




Appendix 10.3 Photographic comparison of the three experimental plots seeded with Seed Mix A (3rd year/2019)




Appendix 11.1 Photographic comparison of the three experimental plots seeded with Seed Mix B (1st year/2017)




Appendix 11.2 Photographic comparison of the three experimental plots seeded with Seed Mix B (2nd year/2018)




Appendix 11.3 Photographic comparison of the three experimental plots seeded with Seed Mix B (3rd year/2019)




Appendix 12.1 Photographic comparison of the three experimental plots not seeded: Control (1st year/2017)




Appendix 12.2 Photographic comparison of the three experimental plots not seeded: Control (2nd year/2018)




Appendix 12.3 Photographic comparison of the three experimental plots not seeded: Control (3rd year/2019)




Appendix 13.1 Photographic comparison of the three treatments (seeded with Seed Mix A, Seed Mix B, and Control) in trial area NMT1 (1st year/2017)




Appendix 13.2 Photographic comparison of the three treatments (seeded with Seed Mix A, Seed Mix B, and Control) in trial area NMT1 (2nd year/2018)




Appendix 13.3 Photographic comparison of the three treatments (seeded with Seed Mix A, Seed Mix B, and Control) in trial area NMT1 (3rd year/2019)




Appendix 14.1 Photographic comparison of the three treatments (seeded with Seed Mix A, Seed Mix B, and Control) in trial area NMT2 (1st year/2017)




Appendix 14.2 Photographic comparison of the three treatments (seeded with Seed Mix A, Seed Mix B, and Control) in trial area NMT2 (2nd year/2018)




Appendix 14.3 Photographic comparison of the three treatments (seeded with Seed Mix A, Seed Mix B, and Control) in trial area NMT2 (3rd year/2019)



Appendix 15.1 Photographic comparison of the three treatments (seeded with Seed Mix A, Seed Mix B, and Control) in trial area NMT3 (1st year/2017)



Appendix 15.2 Photographic comparison of the three treatments (seeded with Seed Mix A, Seed Mix B, and Control) in trial area NMT3 (2nd year/2018)



Appendix 15.3 Photographic comparison of the three treatments (seeded with Seed Mix A, Seed Mix B, and Control) in trial area NMT3 (3rd year/2019)

